Fits min lot width Fits min lot depth

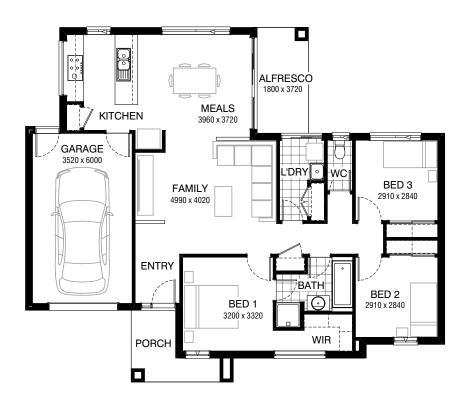
16.0m 16.0m

Total squares 15.6sq

⊟3

___1





FLOORPLAN OPTIONS

Overall home length	12.47 m
Overall home width	14.75 m
Dowd, Nolan	
Drysdale, Arkley, Haring	
Facades available:	

Total	144.9m ²	15.6sq
Alfresco	6.7m ²	0.7sq
Porch	5.6m ²	0.6sq
Garage	23.7m ²	2.6sq
Residence	108.9m ²	11.7sq

Listed details based on Drysdale façade floorplan (illustrated)

Fits min lot width Fits min lot depth 16.0m 16.0m

FLOORPLAN OPTIONS

⊟3







Option LD-1

Provide Laundry Upgrade by relocating laundry entry door & reduce size of linen cupboard, adjusting shelving to suit.

Provide 1no. 800mm base cabinet with S.S inset trough in 32mm laminated bench top,

1no. 350mm base cabinet. 1no. 800mm cupboard cupboard.

1no. 350mm overhead cupboard.

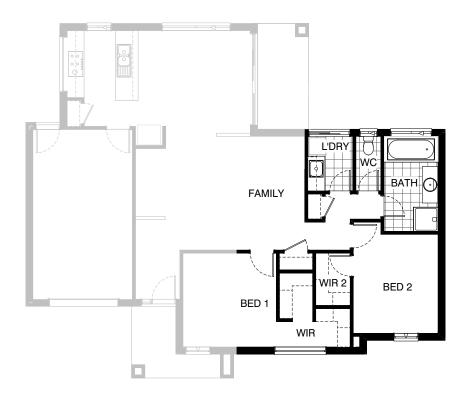
Provide additional tiled splashback and bench top to suit.

FLOORPLAN OPTIONS

⊟3







Option IP1-1

Provide alternative layout by deleting bedroom 3 and relocating bathroom & seperate wc in lieu of standard.

Provide 1no 1027mm x 610mm sliding window to WC & 1no. 1450mm x 1200mm aluminium sliding window to bathroom.

Provide His / Hers WIR to bedroom 1 with shelving to suit.

Increase the width of bedroom 2 by 90mm & remove built in robe and provide WIR 2.

Relocate linen cupboard & laundry access to passage way

Provide 1no. 800mm base cabinet with S.S inset trough in 32mm laminated bench top,

1no. 350mm base cabinet.

1no. 800mm cupboard cupboard.

1no. 350mm overhead cupboard.

Provide additional tiled splashback and bench top to suit.

FLOORPLAN OPTIONS

⊟3







Option IP1-2

Provide alternative layout as per Option IP1-1 & delete alfresco and extend meals wall out by 1800mm.

Provide an additonal 2410mm x 1200mm aluminium sliding window to meals area, Extend low height wall to family / meals area & increase the width of laundry & Linen cupboard out by 110mm over option IP1-1.

Fits min lot width Fits min lot depth

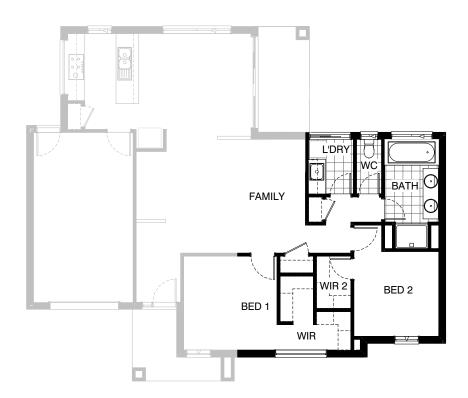
16.0m 16.0m

FLOORPLAN OPTIONS

⊟3







Option IP1-3

Provide alternative layout as per IP1-1 & reconfigure bathroom layout by Providing 2no. basins with 1782mm vainty unit in lieu of standard, 1no. 900mm x 1200mm polymarble shower base in lieu of standard. Reduce bedroom 2 length by 500mm over IP1-1 option.

Fits min lot width Fits min lot depth

16.0m 16.0m

FLOORPLAN OPTIONS

⊟3







Option IP1-4

Provide alternative layout as per IP1-2 & reconfigure bathroom layout by Providing 2no. basins with 1782mm vainty unit in lieu of standard, 1no. 900mm x 1200mm polymarble shower base in lieu of standard. Reduce bedroom 2 length by 500mm over IP1-2 option.